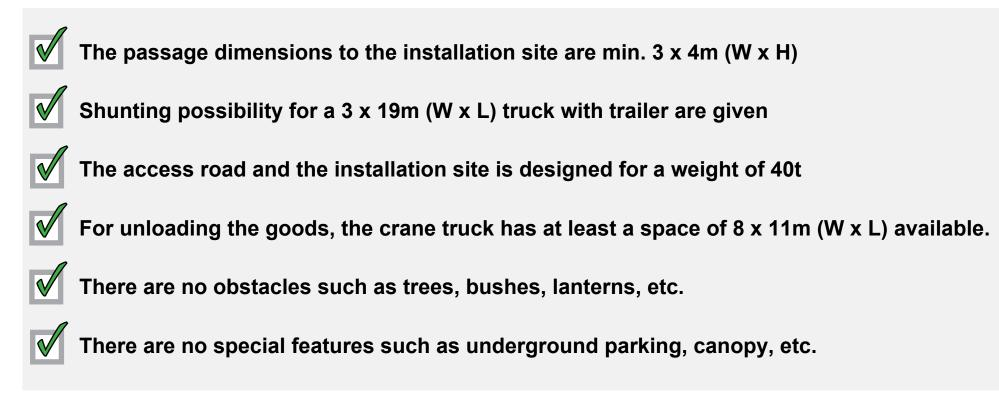
# CHECKLISTE

Sec. Line

FOR THE DELIVERY OF SMOKER CABINS WITH CRANE TRUCK

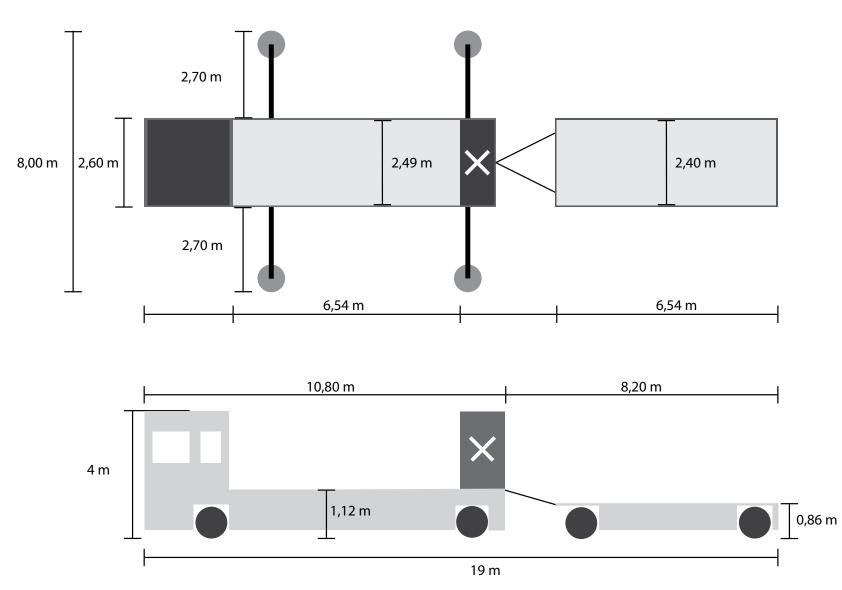
### CHECKLISTE

In order to guarantee a smooth delivery with our crane truck, the following points must be met:



If one of these points can not be fulfilled, we ask you for short feedback.

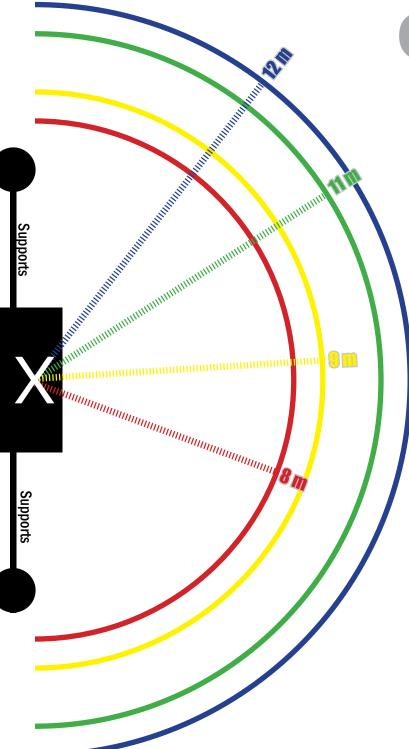
### truck dimensions











## **CRANE RANGE**

### **Smoking cabin Economy**



**Smoking cabin R6** 



Truck crane reach 12m

#### Truck crane reach 11m

#### **Smoking cabin R10**

### Foundation 4,40 x 2,40m



Truck crane reach 9m

Truck crane reach 8m

All specifications of the ranges from crane axis to smoker cab/foundation axis The specified ranges can only be achieved with rear unloading. When unloading from the side, the range is reduced by approx. 4 meters.

